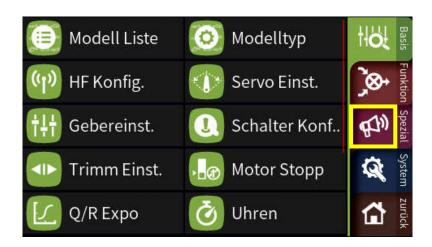
## **Graupner Hott MZ 32 Gyro Receiver Detection Guide**

First switch on transmitter and receiver.

## Start display:



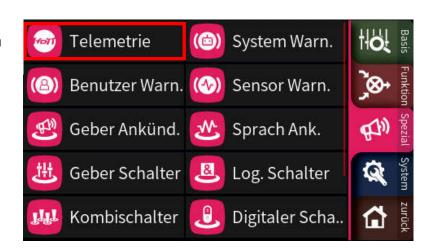
Touch the button "Menu"



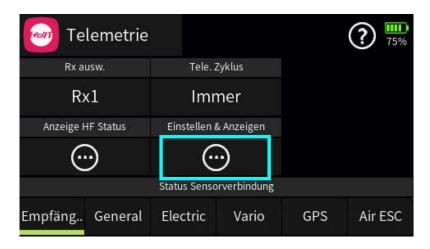
Touch the button "Special"

Display will show following screen:

Next step:
Touch the button
"Telemetrie"

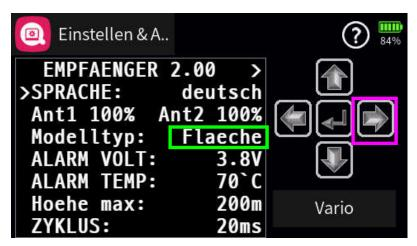


## Next screen:



Touch the button "Einstellen & Anzeigen"

Next screen will show the receiver basic properties You will come to the next screen;



If you can read Fläche/Fixed Wing or Heli, it is a receiver with gyro.

No modeltype ➡ no gyro!

You can see some more when you touch twice on the arrow button to the right

The following screen is for adjusting the gyro:

The picture shows a gyro receiver with the possibility for the configuration.



If it isn't a gyro receiver, this page will not be available.